PRACTICE TEST 1: DIAGNOSTIC ANSWER KEY

Let's take a look at how you did on Practice Test 1. Follow the three-step process in the diagnostic answer key below and read the explanations for any questions you got wrong, or struggled with but got correct. Once you finish working through the answer key and the explanations, devise a study plan that helps you improve any areas that you may be struggling with.

STEP

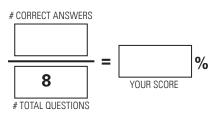
Check your answers and mark any correct answers with a \checkmark in the appropriate column.

Section I: Multiple Choice							
Q.#	Ans.	~	Content Tested	0.#	Ans.	~	Content Tested
1	С		Rhetorical Situations	24	В		Claims and Evidence
2	Α		Claims and Evidence	25	В		Rhetorical Situations
3	E		Claims and Evidence	26	С		Reasoning and Organization
4	С		Style	27	С		Claims and Evidence
5	Α		Reasoning and Organization	28	Е		Claims and Evidence
6	Α		Reasoning and Organization	29	С		Claims and Evidence
7	В		Reasoning and Organization	30	В		Reasoning and Organization
8	E		Claims and Evidence	31	В		Reasoning and Organization
9	D		Claims and Evidence	32	Е		Claims and Evidence
10	E		Rhetorical Situations	33	В		Style
11	С		Reasoning and Organization	34	В		Style
12	Α		Style	35	Α		Reasoning and Organization
13	Α		Rhetorical Situations	36	Е		Style
14	Α		Reasoning and Organization	37	Е		Reasoning and Organization
15	D		Reasoning and Organization	38	D		Rhetorical Situations
16	Α		Claims and Evidence	39	Α		Claims and Evidence
17	Α		Style	40	С		Style
18	С		Claims and Evidence	41	С		Reasoning and Organization
19	С		Rhetorical Situations	42	В		Reasoning and Organization
20	Α		Reasoning and Organization	43	D		Claims and Evidence
21	D		Rhetorical Situations	44	В		Rhetorical Situations
22	В		Claims and Evidence	45	В		Claims and Evidence
23	E		Claims and Evidence				

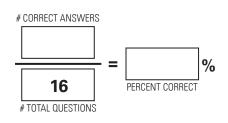


Tally your correct answers from Step 1 by objective. For each, write the number of correct answers in the appropriate box. Then, divide your correct answers by the number of total questions (which we've provided) to identify your strongest and weakest areas.

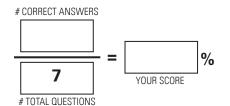
RHETORICAL SITUATIONS SELF-EVALUATION



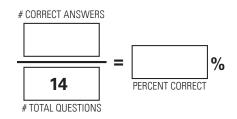
CLAIMS AND EVIDENCE SELF-EVALUATION



STYLE SELF-EVALUATION



REASONING AND ORGANIZATION SELF-EVALUATION





Use the results above to customize your study plan. You may want to start with, or give more attention to, the topics with the lowest percents correct.